Albuquerque, NM - PD | October, 2023

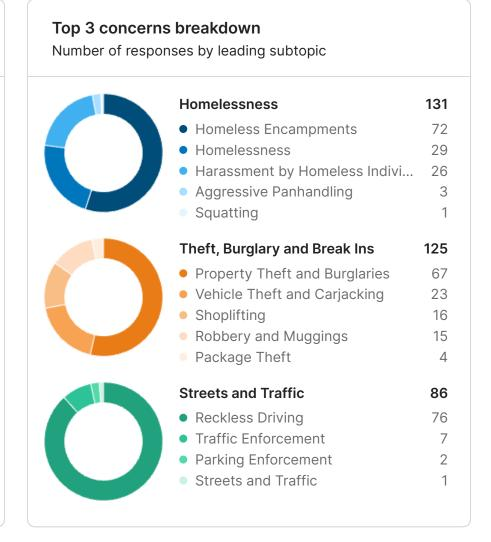
Blockwise - Executive Summary Report

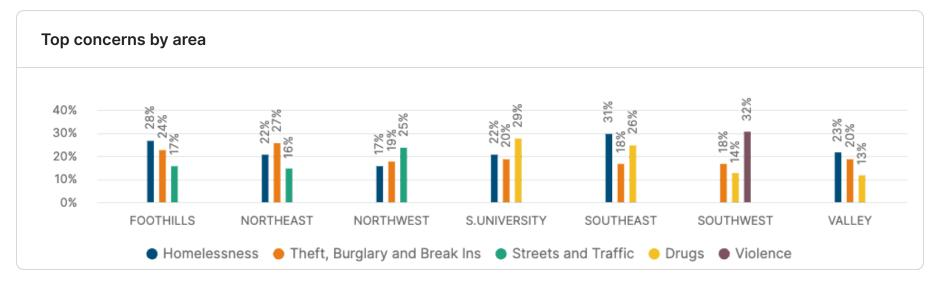


Perception of Safety - **44%** of respondents overall felt mostly or completely safe in their neighborhood. **70%** of respondents stated there was a place in their local area they did consider unsafe. The most frequent reason given for this perception (**65%**) was because they "Personally witnessed or been a victim of crime". **69%** of respondents reported not being victims of crime in the past 6 months, indicating expanded community perspective access via the Zencity survey.

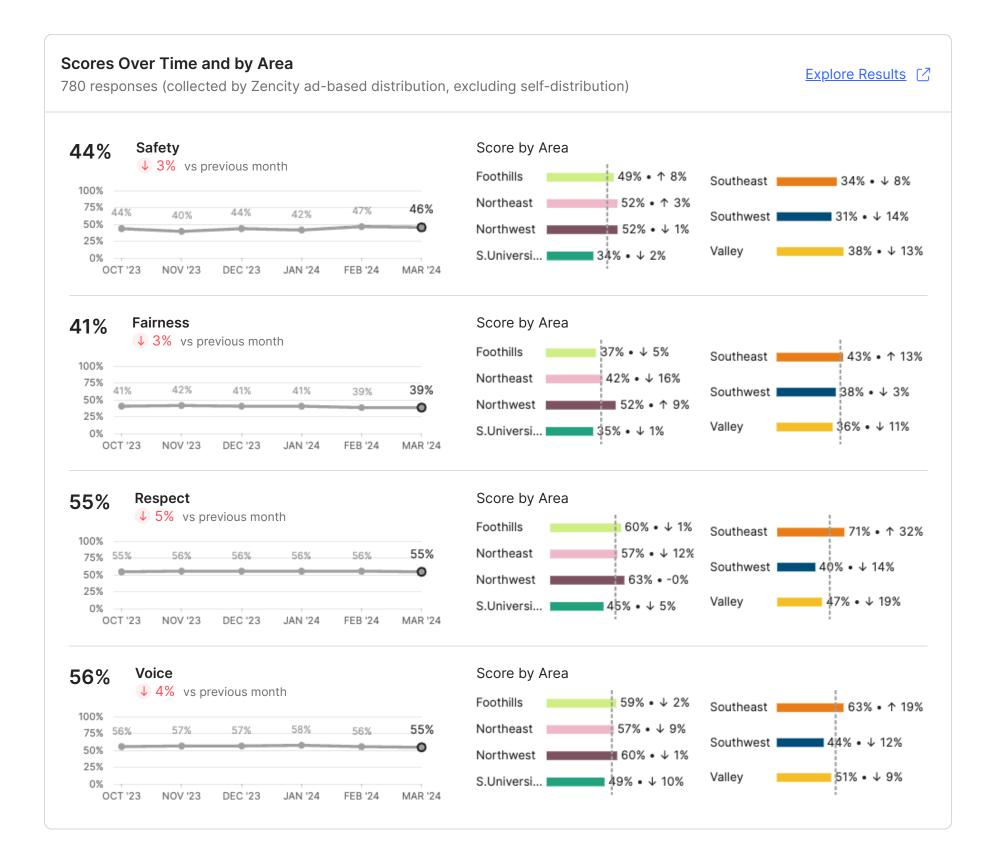
The feed provides open text comments identifying general themes and specific issues and locations. Homelessness was identified as the primary concern with respondents citywide (131 Responses). Theft, Burglary and Break Ins (125) was the next highest concern followed by Streets and Traffic (86). Main concerns varied depending on the district. Click here to visit your site and explore your data.

Top concerns 591 labeled responses out of 650 22% --0% Homelessness 2% Theft, Burglary and Break Ins 15% · ↑ 4% Streets and Traffic 13% · ↓ 3% Drugs 12% ⋅ ↓ 3% Violence Police Resources 2% Noise Disturbance 5% - ↑ 1% Vandalism 1% Police Community Relations 0% Loitering and Harassment 1% · ↓ 1% Gangs









Small sample sizes can lead to unreliable estimates. Scores for groups under 30 respondents are not shown, and groups with 30 to 49 respondents are marked with an asterisk (*). Use these scores with caution. <u>Link to Methodology</u>.