

Boards, Commission, and OMA & ADA Trainings

Boards, Commission, and OMA & ADA Training

Step 1

• Open on of the links below in Google Chrome



https://psu-abq.teachable.com/p/cabq-boards-and-commissions-training

https://psu-abq.teachable.com/p/cabq-open-meetings-act-and-americans-with-disabilities-act-training

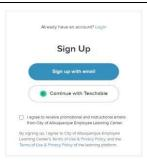
Step 2

• Select Enroll in Course for FREE



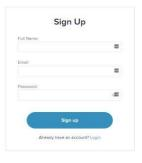
Step 3

- If you are a returning user, click on Login
- If you are a new user, click Sign up with email



Step 4

- For new users, enter your full name and email address
- To ensure that you get credit for attending this training, it is important that you use your full legal name
- Create a Password that you will remember





Boards, Commission, and OMA & ADA Training


Step 5

- If you already have an account enter your email address and password
- If you do not remember your password, select "Forgot Password" toward the bottom



Step 6

- Select "All Products" in the top right corner
- Search for OMA and ADA



Step 7

Locate and click on "OMA and ADA Training"





Step 8

Click on "Start next lecture"





Step 9

• Press the blue start button in the middle of the screen

or

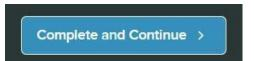
Press the play button under the video window



Boards, Commission, and OMA & ADA Training

<u>Step 10</u>

- When the video is done, press "Complete and Continue" to move to the next video
- You must complete each video before you can move on to the next video



Step 11

After finishing the training, members will receive their certificates. Members need to send their
certificates to the staff member assigned to their board, commission, or committee. The staff member
keeps track of who has completed the training, so be sure to send your certificate as soon as possible.

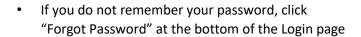


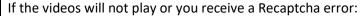


Trouble Shooting:

Login problems:

- If you receive an error message saying "Email is already in use", then you already
 have an account
- Select "Login" from the bottom of the page





- Ensure that you are using Google Chrome
- Clear your cache



You can also find trouble shooting tips here: https://support.teachable.com/hc/en-us/articles/360049983812



