

# ALBUQUERQUE COMMUNITY SAFETY

## MONTHLY INFORMATIONAL REPORT

OCTOBER 2024

1

B

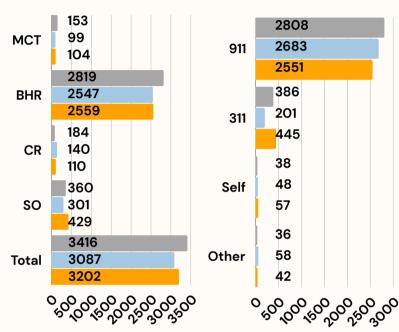


**CFS BY PROGRAM** 

**CFS BY REFERRAL SOURCE\*** 

#### **CFS BY CALL TYPE\***





FISCAL YEAR TO DATE CALLS FOR SERVICE				
Mobile Crisis Team	451			
Behavioral Health Responders	10,646			
Community Responders	512			
Street Outreach Responders	1,429			
TOTAL CFS	13,038			

	1611			
Jnsheltered individual	1444	•		
	1682			
	913			
Wellness check	856			
	750			
	573			
Welfare check	513			
	520			
	366			
ehavioral health issue	339			
	<b>33</b> 3			
Suisida	250			
Suicide	218			
	208			
	172			
Disturbances	164			
	123			
	55			
Suspicious subject	80			
	54			
	39			
Panhandler	29			
	24			
	F			
Needle pickup	5 3			
	11			
Other	4			
	5 7			
Abandoned vehicles	0			
	000000000000000000000000000000000000000			
		0 1000	1500	2000
	0 50		1500	2000

\*Does not include MCT data, which is currently tracked by APD



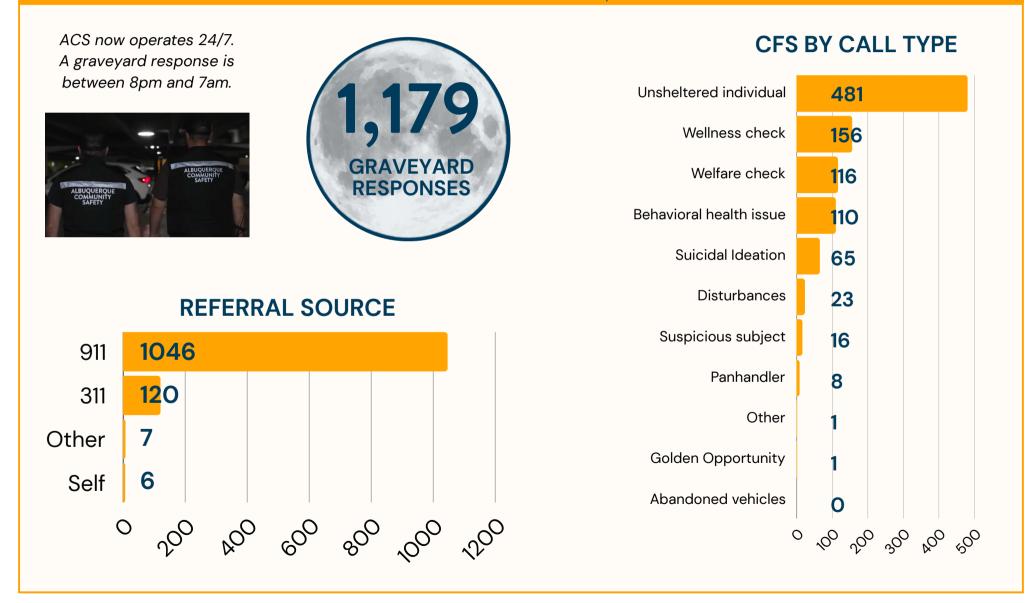
## ALBUQUERQUE COMMUNITY SAFETY

MONTHLY INFORMATIONAL REPORT

OCTOBER 2024



### **GRAVEYARD SHIFT REPORT | OCTOBER**



ALBUQUERQUE COMMUNITY SAFETY | MONTHLY INFORMATIONAL REPORT | CABQ.GOV/ACS OCTOBER 2024 | PAGE 2

## ALBUQUERQUE COMMUNITY SAFETY **PERFORMANCE**

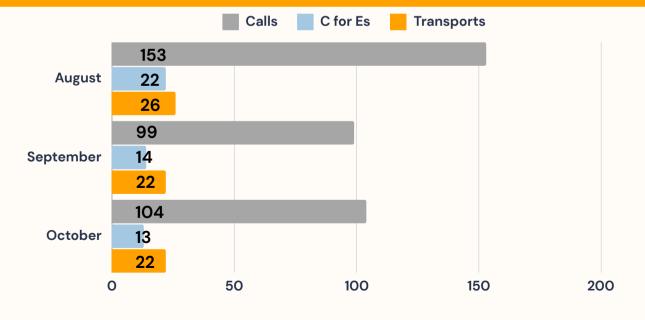
#### OCTOBER 2024

BHR RESPONSE TIMES	AUG	SEPT	ОСТ	FYTD
Entry to Dispatch (in the queue)	03:45:04	02:52:19	03:37:39	03:16:38
Dispatch to On-scene (travel time)	00:27:14	00:22:39	00:21:39	00:24:01
On-scene to Clear (time on the call)	00:21:54	00:21:51	00:23:28	00:22:24
Create to Clear (total time to address call)	04:36:05	03:40:45	04:23:52	04:05:24



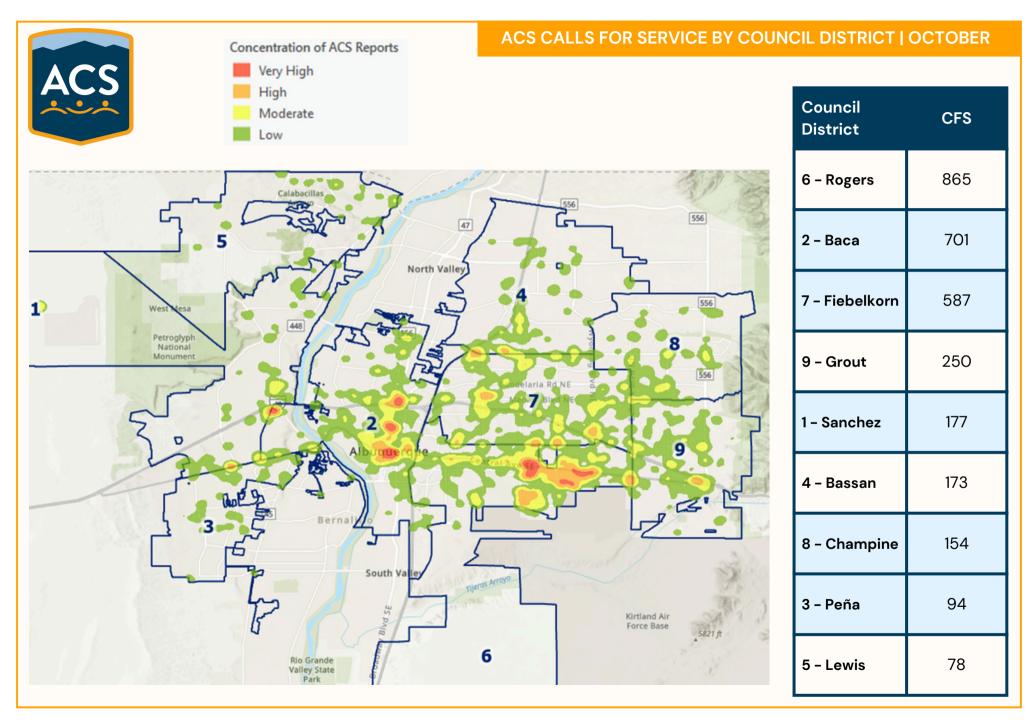
#### MCT CALLS, CERTIFICATES FOR EVALUATION, AND TRANSPORTS





#### ALBUQUERQUE COMMUNITY SAFETY **RESPONSE LOCATIONS**

OCTOBER 2024



ALBUQUERQUE COMMUNITY SAFETY | MONTHLY INFORMATIONAL REPORT | CABQ.GOV/ACS OCTOBER